

## Pellicon® 2 Filters and Holders

High performance tangential flow filters for biopharmaceutical process development, scale-up and scale-down, concentration, purification, and cell harvesting applications.

- Void-free membranes to match virtually any separation challenge
- Short flow path for higher flux and higher resolution separation capability
- Choice of flow channel configuration providing process optimization capability
- Predictable, fast, scale-up
- True linear scalability from laboratory size modules to industrial assemblies for processing thousands of liters

### **Typical Applications**

### Concentration, desalting or buffer exchange of:

- Protein solutions
- Polysaccharide solutions
- Virus suspensions

### Harvest, washing or clarification of:

- · Cell cultures and lysates
- Colloidal suspensions
- Viral cultures



# **Consistent High Flux and High Product Recovery**

Our Biomax® polyethersulfone and Ultracel® composite regenerated cellulose membranes have void-free structures that guard against leakage of solutes through microdefects normally associated with voids beneath the thin skins of conventional UF membranes (Figures 1 and 2).

These void-free membranes are more permeable, resulting in high-flux with equivalent or superior product retention (Figure 3). These void-free membranes provide the advantages of fast, high yield processing, and smaller systems.

The long established Durapore® hydrophilic PVDF microfiltration membrane is well known for its exceptional combination of high flux, low protein binding, and high product recoveries.

### Easy, Reliable Linear Scale-Up from the Lab to the Production Plant

Pellicon® 2 Mini filters scale-up easily and reliably from the laboratory to the production plant (Figures 4 and 5). By ensuring every flow channel has the same length, height and turbulence promoter as well as flow direction and materials of construction, we maintain the same ultrafilter/microfilter performance at all scales. Thus, rapid and reliable translation of processes from lab to manufacturing scale is easily achieved.

### **Linear Scale-Up**

Mini filters (0.1 m²/1.1 ft²) and holders are designed for laboratory ultrafiltration/microfiltration of 100 mL to 10 L volumes, yet scale up linearly to Pellicon® 2 Cassette (0.5 m²/5.4 ft²) and Maxi (2.5 m²/26.9 ft², 2.0 m²/21.5 ft²) filters used in the pilot or manufacturing plant to process volumes from one liter to thousands of liters.

Whether you operate 0.1 m<sup>2</sup> or 100 m<sup>2</sup> of installed area, every Pellicon® 2 filter operates with the same pressure drop, flow velocity and concentration profile for true, rapid and simple linear scale-up.

\*Pelllicon® 2 filters with screens A and C come in 0.1, 0.5 and 2.5 m2. Pellicon® 2 filters with V screen come in 0.1, 0.5, and 2.0 m $^2$ .

# Greater Process Reliability and Reproducibility

The combination of defect-free membranes with our highly reliable manufacturing processes, offers greater consistency of process parameters.

The high quality of our ultrafiltration membranes is further ensured by our pioneering multiple solute mixed-dextran retention profile test. Unlike the single solute protein retention test, our retention profile test measures and ensures reproducible retention performance of our UF membranes over the entire range of molecular weights retained by the membrane, not just at one or two molecular weights.

### **Low Product Loss**


Pellicon® 2 filters have a low minimum working volume—as low as 175 mL of retentate volume per square meter of membrane area. This low retentate volume permits high concentration factors to be reached with low starting volumes and maximizes the recovery of small sample volumes.

To prevent product loss, Pellicon® 2 filters are 100% tested in manufacturing to ensure that every filter is integral.

In addition, Biomax® and Ultracel® membranes are exposed to a highly sensitive, high-pressure integrity test. The integrity test procedure and specifications are supplied so you can confirm integrity at high pressure when the filter is installed (Figure 6).



**Figure 1.** Void-free Biomax® 10 modified polyethersulfone membrane



**Figure 2.** Conventional 10 kD polyethersulfone membrane with sub-surface voids

### Pellicon® 2 Filters Proof of Performance

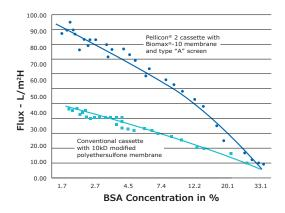


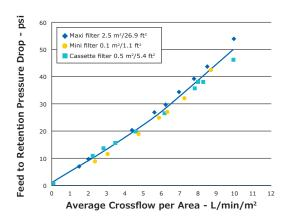
Figure 3. Flux versus BSA concentration

Feed pressure: 5.6 bar/80 psi Retentate pressure: 2.1 bar/30 psi

Temperature: 10–13.5 °C Initial volume 28 L Final volume: 2 L

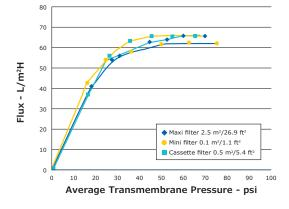
### Conclusion

Pellicon® 2 filters with Biomax® membranes provide up to two-times the process flux of conventional cassettes resulting in faster processing and smaller systems.



**Figure 4.** Feed to retentate pressure drop versus average crossflow on a 10% BSA solution

Temperature: 8 °C



**Figure 5.** Flux versus average transmembrane pressure on a 10% BSA solution.

Temperature: 8 °C

Feed to retentate pressure drop:

2.8 bar/40 psi

### Conclusion

(Figures 4 and 5) Pellicon® 2 family of cassette filters scale linearly from 0.1 to 0.5 to 2.5 m² (1.1 to 5.4 to 26.9 ft²) sizes for rapid, accurate and safe process scale-up and transfer

50 30 kD Modified Polyethersulfone 10 kD Polyethersulfone 45 10 kD Modified 30 kD 40 Flow - std mL/min 35 30 25 Pellicon® 2 cassettes with Biomax®-10 20 membrane 15 Αir 10 10 20 Air Pressure - psi

**Figure 6.** Integrity test comparison-air flow through wetted cassettes

### Conclusion

The void-free structure of Biomax® membranes is demonstrated by low, linear air diffusion values. This performance ensures better process reliability and safety and better product retention for higher yields.

### **Biocompatibility**

All wetted parts have been tested and meet the requirements of the USP<88> Class VI biological reactivity test.

### **Validation Support**

Since 1973, Pellicon® filters and systems have been successfully used for development and scale-up of processes for manufacturing injectable protein and polysaccharide drugs, in the serum fractionation, biotechnology, vaccine and pharmaceutical industries.

Pellicon® 2 filters are supported by Validation Support Data Package proving performance claims and demonstrating the suitability of these filters for drug manufacturing in validated processes. This package is available upon request.

### **A Choice of Feed Channel Screens**

Pellicon® 2 filters incorporate three types of feed-channel screens:

- Type A screen is optimized to operate Biomax<sup>®</sup> membranes with maximum flux with low-viscosity solutions.
- Type C screen is optimized to operate Ultracel® membranes with maximum flux. The Type C screen is also available with Biomax®-50,100, 300, 500 and Biomax® 1000 membranes for concentration and diafiltration of viscous solutions.
- Type V screen is optimized for very viscous solutions or solutions with higher levels of suspended solids.

### **Normalized Recirculation Rates**

Filter Type	Feed Screen	Feed Flow
Pellicon® 2 Cassettes	Α	4.0-6.0 lpm/m <sup>2</sup>
	С	4.0-7.0 lpm/m <sup>2</sup>
	V	4.0-8.0 lpm/m <sup>2</sup>

### **Screen Selection Guidelines**

Solution Type	Screen Type
Dilute protein solution or low viscosity solutions (MAbs, interferons)	A screen
Concentrated protein solutions or high viscosity solutions (IgG, biopolymers)	C screen
High viscosity solutions (polysaccharides, certain microfiltration or clarification applications)	V screen

### **Specifications**

### **Temperature Range**

Device Size (m²)	Biomax®	Ultracel®
0.1	4 to 50 °C	4 to 30 °C
0.5	4 to 50 °C	4 to 30 °C
2.0/2.5	4 to 50 °C	4 to 30 °C

### **Maximum Forward Transmembrane Pressure**

Device Size (m²)	Biomax®	Ultracel®
0.1	6.8 bar (100 psi) Max	6.8 bar (100 psi) Max
0.5	6.8 bar (100 psi) at 30 °C	3.4 bar (50 psi) at 30 °C
2.0/2.5	6.8 bar (100 psi) at 30 °C	3.4 bar (50 psi) at 30 °C

### **Maximum Reverse Transmembrane Pressure**

Device Size (m²)	Biomax®	Ultracel®
0.1	0.33 bar (5 psi)	0.33 bar (5 psi)
0.5	0.33 bar (5 psi)	0.33 bar (5 psi)
2.0/2.5	0.33 bar (5 psi)	0.33 bar (5 psi)

### **Prefiltration Required**

Mini, Cassette and Maxi:	100 µm	_
Milli, Casselle allu Maxi.	100 μπ	

### **Dimensions**

Device	Width	Length	Thickness
Mini	5.6 cm	21 cm	1.5 cm (V screen-2.16 cm)
Cassette	17.8 cm	21 cm	1.5 cm (V screen-2.16 cm)
Maxi	17.8 cm	21 cm	7.6 cm (V screen-9.0 cm)

### **Membrane Selection Guideline**

Membrane Type	Materials	Benefits
Biomax® Modified polyethersulfone		Highest flux ultrafiltration membrane
		Excellent chemical resistance
		Void-free structure for higher yield and reliability
Ultracel®	Regenerated cellulose	Extremely low protein binding hydrophilic membrane
	(ideal for protein solutions < 20 g/L)	Highest product recovery and improved performance wit
· · · · · · · · · · · · · · · · · · ·		difficult to process streams (antifoams, lipids, protein transmission applications)
	Brings higher resolution, improved yields and superior back-pressure resistance	
Durapore®	Hydrophilic PVDF	Very hydrophilic microporous membrane for cell harvest or clarification applications

### **Pellicon 2 Membrane Selection Chart**

	e Molecular Weight lutes retained >99%, kD)	Membrane	NMWL (kD) or Microns	Membrane Material	pH Range
High Flux Bi	omax® Membranes—Void-free for Higher Yie	ld and Reliability			
12-25	(growth factors, hormones)	Biomax®-5	5	modified polyethersulfone	1-14
25-50	(growth factors, hormones)	Biomax®-8	8	modified polyethersulfone	1-14
50 -100	(albumin, hemoglobin)	Biomax®-10	10	modified polyethersulfone	1-14
100 -140	(enzymes)	Biomax®-30	30	modified polyethersulfone	1-14
140-300	(IgG's)	Biomax®-50	50	modified polyethersulfone	1-14
300-500	(small viruses and antigens)	Biomax®-100	100	modified polyethersulfone	1-14
>500	(IgM's, large viruses)	Biomax®-300	300	modified polyethersulfone	1-14
>0.03 µm	(large viruses, colloids, particulates)	Biomax®-500	500	modified polyethersulfone	1-14
>0.03 µm	(large viruses, cells, colloids, particulates)	Biomax®-1000	1000	modified polyethersulfone	1-14
Ultracel® Me	mbranes—for High Recoveries				
8-18	(proinsulin, hematopoetic factors)	PLCCC	5	regenerated cellulose	2-13
18-60	(hemoglobin, enzymes)	PLCGC	10	regenerated cellulose	2-13
60-200	(monoclonal IgG's)	PLCTK	30	regenerated cellulose	2-13
200-500	(small viruses, viral antigens)	PLCHK	100	regenerated cellulose	2-13
>500	(large viruses, IgM's)	PLCMK	300	regenerated cellulose	2-13
>0.03 µm	(large viruses, cells, colloids, particulates)	PLCXK	1000	regenerated cellulose	2-13
Durapore® M	lembranes—for Microporous Applications				
Clarify cell ly clarify viral c	sates and protein solutions, ultures	VVPP	0.1 μm	hydrophilic PVDF	2-11
Harvest & wash colloidal suspensions, bacterial cells; clarify protein solutions and viral cultures		GVPP	0.22 μm	hydrophilic PVDF	2-11
Harvest & wash colloidal suspensions, cell & viral cultures, clarify protein solutions & viral cultures		HVMP	0.45 μm	hydrophilic PVDF	2-11
Harvest cell cultures or colloidal suspensions		DVPP	0.65 μm	hydrophilic PVDF	2-11

## **Ordering Information**

### Pellicon® 2 Filters

	Filters with A Sc	reens		Filters with Type	C Screens	
Membrane	0.1 m <sup>2</sup> /1.1 ft <sup>2</sup>	0.5 m <sup>2</sup> /5.4 ft <sup>2</sup>	2.5 m <sup>2</sup> /26.9 ft <sup>2</sup>	0.1 m <sup>2</sup> /1.1 ft <sup>2</sup>	0.5 m <sup>2</sup> /5.4 ft <sup>2</sup>	2.5 m <sup>2</sup> /26.9 ft <sup>2</sup>
Biomax® Memb	ranes—Modified P	olyethersulfone				
Biomax® 5	P2B0 05A 01	P2B0 05A 05	P2B0 05A 25	+	+	+
Biomax® 8	P2B0 08A 01	P2B0 08A 05	P2B0 08A 25	+	+	+
Biomax® 50	P2B0 50A 01	P2B0 50A 05	P2B0 50A 25	P2B0 50C 01	P2B0 50C 05	P2B0 50C 25
Biomax® 100	P2B1 00A 01	P2B1 00A 05	P2B1 00A 25	P2B1 00C 01	P2B1 00C 05	P2B1 00C 25
Biomax® 300	+	+	+	P2B3 00C 01	P2B3 00C 05	P2B3 00C 25
Biomax® 500	+	+	+	P2B5 00C 01	P2B5 00C 05	P2B5 00C 25
Biomax® 1000	+	+	+	P2B0 1MC 01	P2B0 1MC 05	P2B0 1MC 25
Ultracel® Memb	ranes—Regenerat	ed Cellulose, Comp	osite Construction			
5 kD	NA	NA	NA	P2C0 05C 01	P2C0 05C 05	P2C0 05C 25
10 kD	NA	NA	NA	P2C0 10C 01	P2C0 10C 05	P2C0 10C 25
30 kD	NA	NA	NA	P2C0 30C 01	P2C0 30C 05	P2C0 30C 25
100 kD	NA	NA	NA	P2C1 00C 01	P2C1 00C 05	P2C1 00C 25
300 kD	NA	NA	NA	P2C3 00C 01	P2C3 00C 05	P2C3 00C 25
1000 kD	NA	NA	NA	P2C0 1MC 01	P2C0 1MC 05	P2C0 1MC 25
Durapore® Men	nbranes—Hydrophi	ilic PVDF				
0.1 µm	+	+	+	P2VV PPC 01	P2VV PPC 05	P2VV PPC 25
0.22 μm	+	+	+	P2GV PPC 01	P2GV PPC 05	P2GV PPC 25
0.45 μm	+	+	+	P2HV MPC 01	P2HV MPC 05	P2HV MPC 25
0.65 μm	+	+	+	P2DV PPC 01	P2DV PPC 05	P2DV PPC 25

	Filters with V Sci	reens			
Membrane	0.1 m <sup>2</sup> /1.1 ft <sup>2</sup>	0.5 m <sup>2</sup> /5.4 ft <sup>2</sup>	2.0 m <sup>2</sup> /21.5 ft <sup>2</sup>		
Biomax® Membranes—Modified Polyethersulfone					
Biomax® 5	P2B0 05V 01	P2B0 05V 05	P2B0 05V 20		
Biomax® 8	P2B0 08V 01	P2B0 08V 05	P2B0 08V 20		
Biomax® 10	P2B0 10V 01	P2B0 10V 05	P2B0 10V 20		
Biomax® 30	P2B0 30V 01	P2B0 30V 05	P2B0 30V 20		
Biomax® 50	P2B0 50V 01	P2B0 50V 05	P2B0 50V 20		
Biomax® 100	P2B 100V 01	P2B1 00V 05	P2B1 00V 20		
Biomax® 300	P2B3 00V 01	P2B3 00V 05	P2B3 00V 20		
Biomax® 500	P2B5 00V 01	P2B5 00V 05	P2B5 00V 20		
Biomax® 1000	P2B0 1MV 01	P2B0 1MV 05	P2B0 1MV 20		
Ultracel® Memb	ranes—Regenerat	ed Cellulose, Comp	osite Construction		
5 kD	P2C0 05V 01	P2C0 05V 05	P2C0 05V 20		
10 kD	P2C0 10V 01	P2C0 10V 05	P2C0 10V 20		
30 kD	P2C0 30V 01	P2C0 30V 05	P2C0 30V 20		
100 kD	P2C1 00V 01	P2C1 00V 05	P2C1 00V 20		
300 kD	P2C3 00V 01	P2C3 00V 05	P2C3 00V 20		
1000 kD	P2C0 1MV 01	P2C0 1MV 05	P2C01MV 20		
Durapore® Men	nbranes—Hydrophi	lic PVDF			
0.1 μm	P2VV PPV 01	P2VV PPV 05	P2VV PPV 20		
0.22 μm	P2GV PPV 01	P2GV PPV 05	P2GV PPV 20		
0.45 μm	P2HV MPV 01	P2HV MPV 05	P2HV MPV 20		
0.65 μm	P2DV PPV 01	P2DV PPV 05	P2DV PPV 20		

Each Pellicon® filter is packed one per box and includes a Certificate of Quality.

Silicone intercassette gaskets are required for use with Pellicon® 2 filters. Two gaskets are packed in the box with every Pellicon® 2 filter.

NA = not available

<sup>+ =</sup> On request (custom order)

### Pellicon® Mini Holder

Pellicon® Mini holder operates one to three Mini filters in parallel for total areas of 0.1 to 0.3 m² (1.1–3.3 ft²). Pellicon® MiniX holder is recommended for 3 to 5 Mini filters in parallel or 2 to 4 Mini filters in series with diverter plates. These sanitary holders are tightened with a small torque wrench to compress the filters between a manifold plate that conveys fluids in and out of the filters and an end plate that seals the filters together. The Mini and MiniX holders are designed for process development and small volume pharmaceutical manufacturing.

### **Materials of Construction**

Manifold and End Plates: 316 L stainless steel

Base, Tie Rods, Spacers and Washers:

304 stainless steel

Feet: Thermoplastic rubber

**Gaskets:** Silicone **Nuts:** Silicone bronze

### **Separator Plates**

An optional separator plate allows processing simultaneously with up to three 0.1  $\text{m}^2/1.1~\text{ft}^2$  cassettes to determine the best molecular weight cut-off in a single study on the same feed material.

### **Connections**

All manifold connections are standard ½-inch sanitary clamp type.

### **Operating Parameters**

**Temperature Range:** 4 to 50 °C. The Mini and MiniX holders can be autoclaved without filters installed. The filters themselves cannot be autoclaved.

Maximum Pressure: 6.8 bar

### **Dimensions**

Height: 260 mm; Width: 114 mm Length: 140 mm; Weight: 5 kg

Holder Manifold Volume: Feed plus retentate: 5.3 mL

Permeate: 6.4 mL

### **Stainless Steel Pellicon® Holder**

### XX42P0080

The stainless steel Pellicon® filter holder, designed for sanitary applications, can be used alone or to expand existing cassette ultrafiltration (CUF) systems or to replace existing holders.

It requires only to be connected to an existing sanitary pump and piping for tangential flow microporous filtration or ultrafiltration.

It can accomodate up to 5  $\text{m}^2/55 \text{ ft}^2$  filter area as shipped with long tie rods or 0.5 to 2.5  $\text{m}^2$  (5.4–26.9  $\text{ft}^2$ ) with accessory short tie rods.

### **Materials of Construction**

Wetted Surfaces: 316 L stainless steel
Non-wetted Surfaces: Silicon bronze nuts

#### **Dimensions**

Length: 28 cm; Width:19 cm

Height: 25 cm

### **Operating Parameters**

### **Operating Temperature Range:**

4 to 50 °C. The Pellicon® holder can be autoclaved without pressure gauges and filters; holder with gauges cannot be steamed. Pellicon® filters cannot be steamed or autoclaved.

### **Connections**

Sanitary ¾" TC connections; 1½" TC connections for gauges.

### **Shipping Weight**

24 kg

### **Process-scale Pellicon® Holder**

The Pellicon® Process-scale Holder is a unique innovation for production scale Pellicon® systems. This holder, vertically mounted, can hold up to 120 m²/1291 ft² of membrane area.

### **Benefits**

- Extremely compact footprint
- Easy to change cassettes
- · Easy to vent and fully drain
- · Simple connections
- Up to 6 levels. Can be easily extended in levels for simple membrane area expansion
- Each level up to 20 m<sup>2</sup>/220 ft<sup>2</sup>
- Uses standard and Maxi Cassettes
- · Can be adapted for series or parallel configurations
- · Simplifies pipework connection
- Hydraulic closure systems are available for the stainless-steel Pellicon® holder and the process-scale Pellicon® holder. These systems are convenient, reliable and easy to use to enable rapid and repeatable loading operation and storage of Pellicon® 2 cassettes.

### **Materials of Construction**

Manifold segment, fitting blocks and end plate 316 L stainless steel; tie rods 304 and 304 L stainless steel.

### Pellicon® XL Devices for Process Development

For process development of volumes from 50 mL to 1 liter, we offer Pellicon® XL devices. This small volume TFF filter is designed for true scalability by providing the same flow path, channel length, and channel height as the Pellicon® 2 cassettes. Based on proven TFF membrane technology, Pellicon® XL devices ensure reliable, consistent and predictable performance.

## **Standard and Custom-Engineered Systems** for Production

We offer a range of standard and custom engineered systems. These systems can contain from 1  $m^2/11$  ft² to several hundred  $m^2$  of membrane area, with Clean-in-Place (CIP) or Steam-in- Place (SIP) integrated as appropriate. Systems can also be supplied with integrated process vessels in manual or fully automatic versions.

All systems are designed, engineered and manufactured in ISO 9001 registered facilities, and are supplied with extensive validation data support packages.

Please contact us to discuss your specific application and process requirements.

### **Ordering Information**

### Pellicon® 2 Filter Holders

Product Description	Cat. No.
Pellicon® Mini filter holder	XX42 PMI NI
Pellicon® Mini filter holder with extended tie rod	XX42 PMI NIX
Pressure gauges One diaphragm-protected digital pressure gauge, 0–7 bar, 0-inch fittings	XX42 PSG 01L
Pressure gauge adapters	XX42 PM0 01
Fitting kit Contains all tees, clamps, gaskets and a valve to connect tubing and pressure gauges to the Pellicon® Mini holder	XX42 PFK 01
Pellicon® filter holder (for cassettes and Maxi filters)	XX42 P00 80
Pellicon® 2 double thick gasket	PSSP 2XC10
Pellicon® Process-scale holder support and plate	XX42 SSP LT
Pellicon® Process-scale holder	On request

MilliporeSigma 400 Summit Drive Burlington, MA 01803

For additional information, please visit www.emdmillipore.com.

To place an order or receive technical assistance, please visit www.emdmillipore.com/contactPS

**EMDMillipore.com** 

